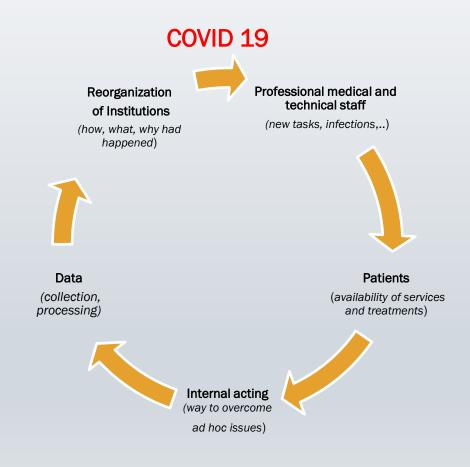


# TDI EXPERT MEETING November 5<sup>th</sup> 2020

MINISTRY OF HEALTH OF REPUBLIC OF SERBIA

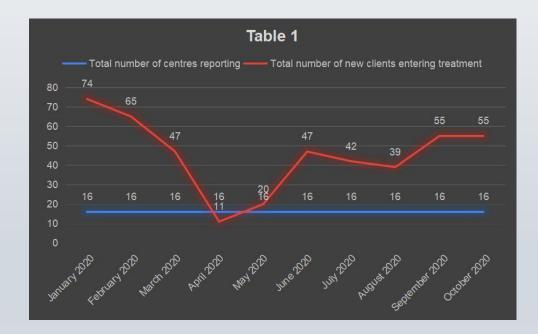
DANIJELA NIKOLIC

## The impact of COVID-19 on TDI and other treatment data collection in 2020

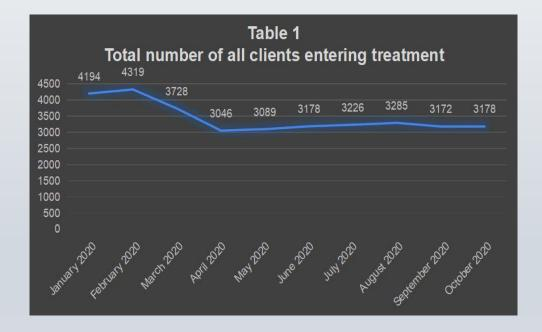


16 Centres reporting about new and all clients entering treatment

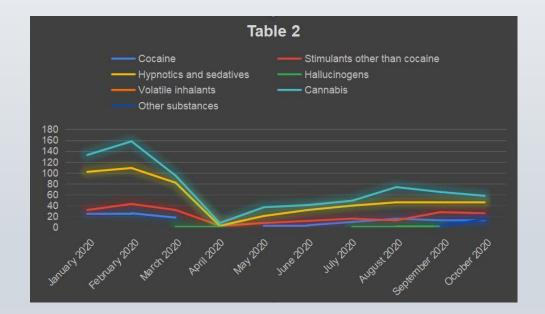
### THE NEW CLIENTS ENTERING TREATMENT



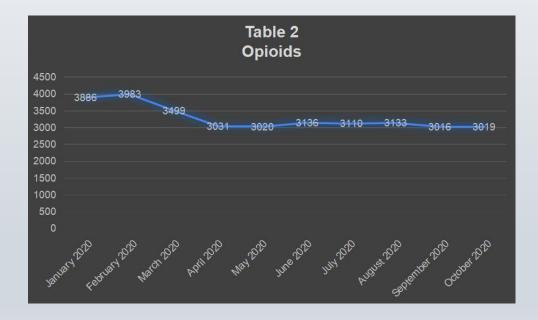
#### ALL CLIENTS ENTERING TREATMENT



#### OTHER SUBSTANCES THAN OPIOIDS

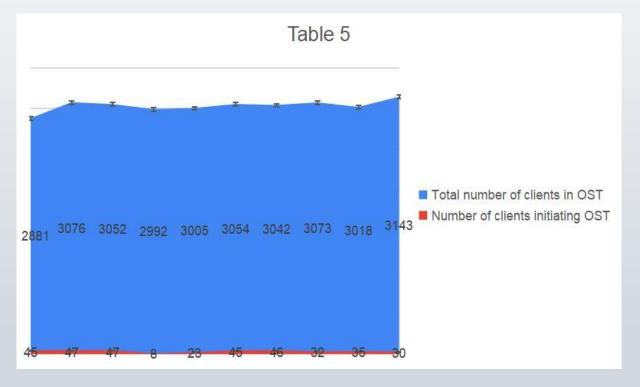


#### **OPIOIDS**



#### Table 5

- The largest number is on OST
- Data from the field show that a larger number of patients are in demand for buprenorphine therapy compared to methadone
- Psychiatrists agree and wherever conditions exist they apply it

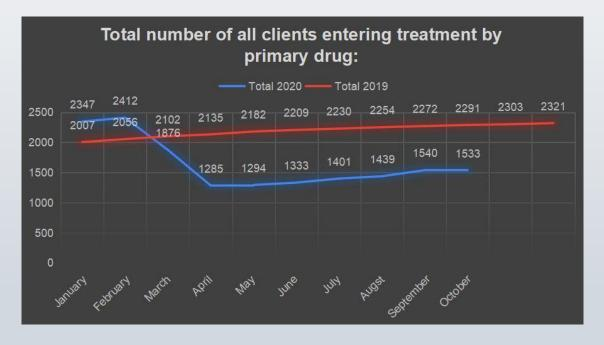


#### SPECILAL HOSPITAL FOR ADDICTION DISEASES - TEODORA DRAJZERA STREET No 44, BELGRADE

DATA 2019 -2020

compering data

- Compering the same parameters for 2019 and 2020 at the same institution in relation to the total number
- Decreased



5 Reporting centers (Belgrade, Novi Sad, Niš, Čačak, Kragujevac)

#### Table 1

	January	February	March	April	May	Jun	July	August	September	October	November	December
All	2914	2830	3022	3073	3114	3163	3214	3227	3250	3267	3312	3352
New	70	65	54	69	62	66	68	55	67	69	100	76

#### Table 2

OST	January	February	March	April	May	Jun	July	August	September	October	November	December
All	1888	1869	1926	1957	1961	1999	2040	2059	2086	2119	2140	2177
New	37	30	39	48	41	39	53	40	46	36	42	31

5 Reporting centers (Belgrade, Novi Sad, Niš, Čačak, Kragujevac)

Total number of all clients entering treatment by primary drug:	January	February	March	April	May	Jun	July	August	September	October	November	December
Opioids	2625	2639	2698	2727	2754	2785	2835	2857	2874	2907	2922	2963
Cocaine	16	12	13	17	18	14	16	20	19	18	18	18
Other stimulants	32	44	39	40	48	46	48	50	46	46	46	43
Hypnotics and sedatives	108	93	117	125	121	128	120	119	117	122	126	115
Hallucinogens			1			1						1
Volatile inhalants			1	1			5		1	2		
Cannabis	133	140	156	168	173	182	197	190	196	199	205	216
Other substances						4				2		
Not known												
Total												

## Observations, conclusions, suggestions and questions

- > Basic demographic data and types of drugs for which addicts sought treatment were udisturbed and easily conducted
- All patients who were on therapy were cared for, and those who sought help received it. All patients have been provided with every possible kind of support in preserving their health and epidemiological safety
- The number od new patients decreased
- Revision of TDi records sholud be consider during the epidemic caused by COVID-19
- Istruments for Internet and telephone interventions, as well as a methodology for keeping records of these interventions should be develop by EMCDDA
- ➤ Questions